

4th OpenModelica Workshop, February 6, 2012 Linköping

Lars Mikelsons

Virtual Comissioning in DCE A Roadmap



Bosch – Three Business Sectors

Bosch Group overall



- €47.3B in sales
- 283,500 associates 34,500 of those associates in research and development

Automotive Technology



- 59% share of sales
- World and technological leader as an automotive technology supplier

Industrial Technology



■ 14% share of sales

- ¹ Bosch Rexroth AG (100 %
- Drive & Control Technology ¹, Packaging Technology,
 Solar Energy

Consumer Goods and Building Technology



■ 27% share of sales²

- ² including other segments
- World's largest power tool manufacturer, leading in household appliances, thermotechnology, and safety engineering



2010 - Figures

Total revenue:

€5,063M

Germany:

€1,253M

Europe without

Germany:

€1,623M

Asia / Africa /

Australia:

€1,358M

Americas:

€829M

Total associates: 34,896

Germany:

18,226

Europe without Germany:

8,505

Asia / Africa / Australia:

5,122

Americas:

3,043

Total research and development: €267M


Cost share of revenue: 5.3%

Total investments: €131M

Cost share of revenue: 2.6%



Drive and Control Company






Complete: Technologies and Services
















Linear Motion and Assembly Technology



Service and Training



Linear Motion Technology Industrial Hydraulic Controls Assembly Technology
Electric Drives and Controls Industrial Hydraulic Cylinders

Product Groups

Transmission Units Power Units, Manifolds, and Hydraulic Accessories Pneumatics

Mobile Controls Compact Hydraulics

Mobile Electronics Pumps and Motors

Large Hydraulic Drives Wind Turbine Gearboxes

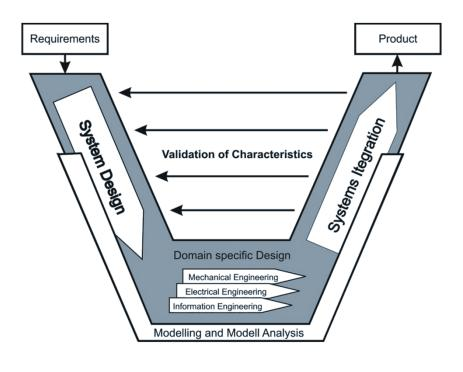


Motivation

Simulation as a Development-Tool

- Verification
- Optimization
- Comissioning





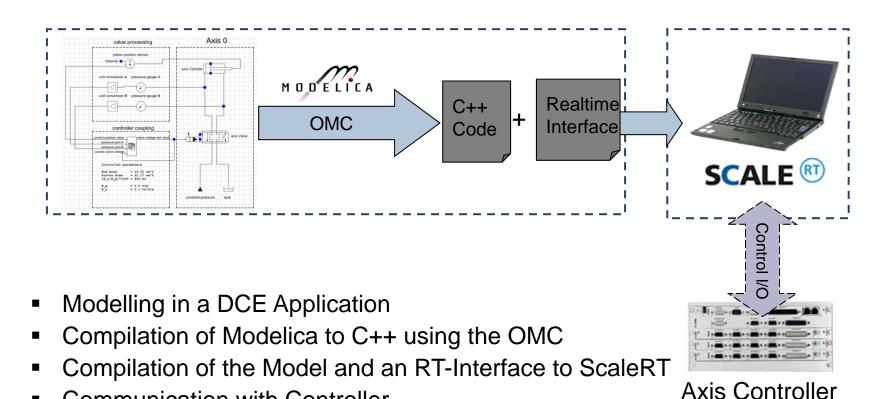






Vision

Automated Toolchain for Virtual Comissioning



Communication with Controller

Pieter Schelte

Application Example

- Pieter Schelte
 - Installation and removal oil platforms
 - 382 m length, 117 m width
 - Installation power 95 MW
 - Topside: weight >10.000 t
 - Ready for operation end 2014
- Topside Lifting System (TLS)
 - TLS divides into:
 - Y-Drive
 - Z-Drive
 - Simulation phases:
 - Active Motion Compensation (AMC)
 - Constant Pushing (CP)

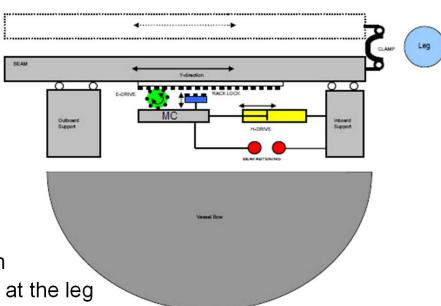




Pieter Schelte

Topside Lifting System

- Components
 - Hydraulic unit
 - 3-Chamber active heave compensation cylinder
 - 3-Way valve
 - Tank and pressure source
 - Accumulator
 - Electrical drive
 - Rack-pinion and ideal gears
 - Beam and motor carriage mass
 - Force controller
- Functions
 - AMC for sea and parasitic motion
 - Appling a constant pushing force at the leg

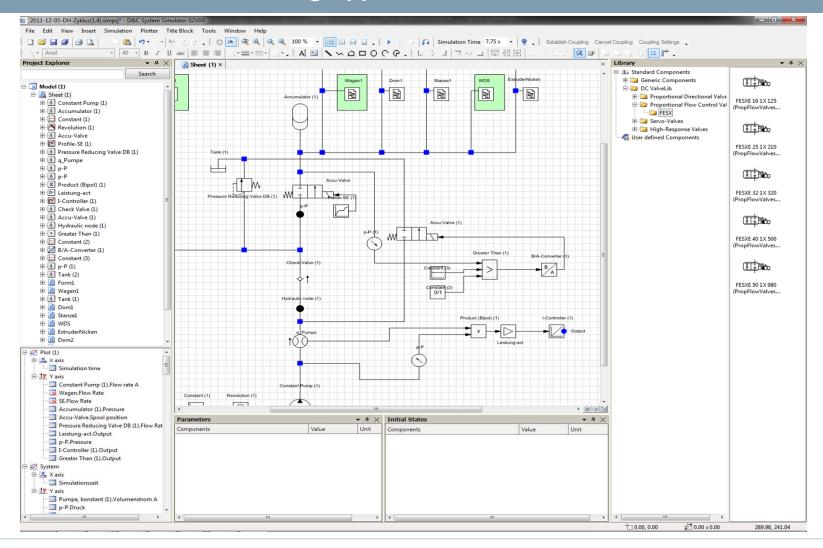








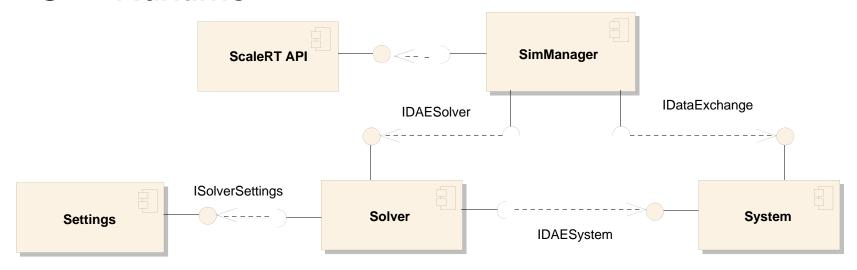
Modelica-Based Modelling Application





Running a Modelica-Model on ScaleRT

C++ Runtime



SimManager - Controls the simulation (Main Loop)

System - Holds the DAE equations

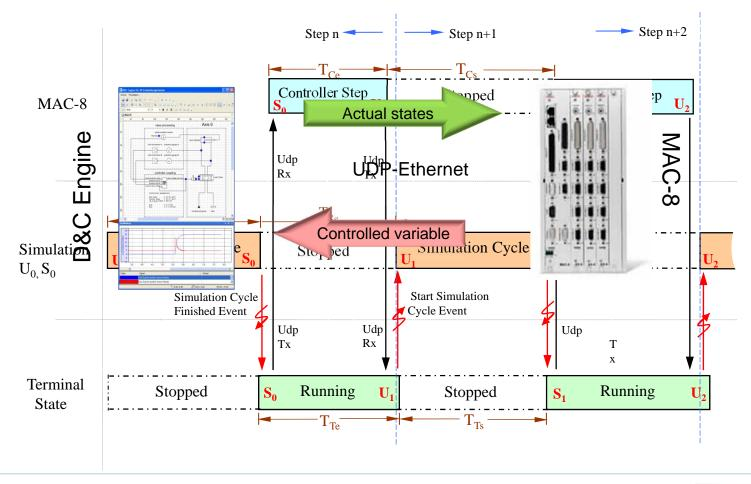
Solver - Encapsulates the numerical time integration method

Settings - Configuration of the solver



Communication with a PLC

Communication via Handshake

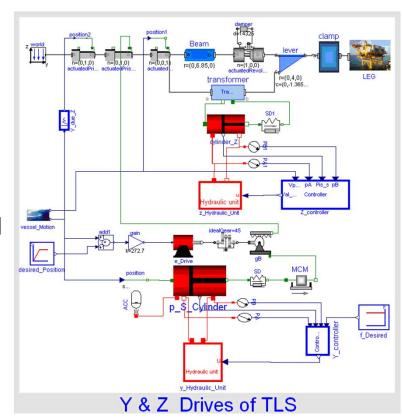




Application Example

Modelica Model

- Built in Dymola
- Validated with other models
- Model can be (partly) compiled and simulated with OMC
- Problem: Simulation Time

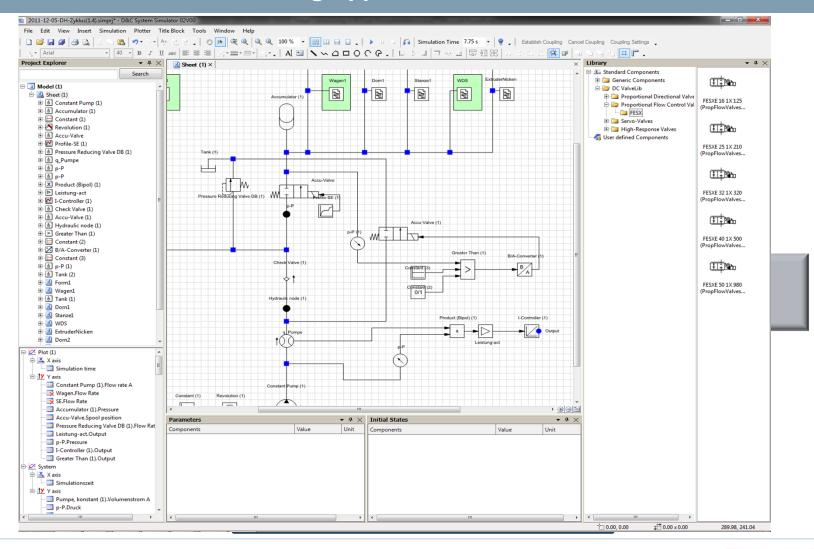








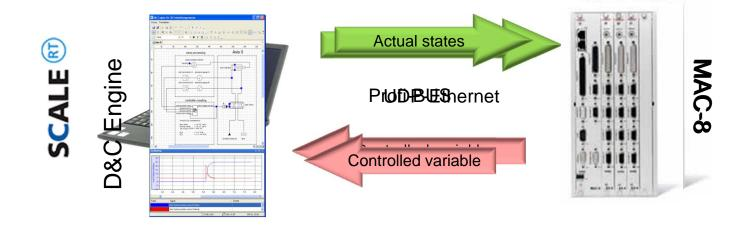
Modelica-Based Modelling Application





Communication with a PLC

Communication in Real-Time

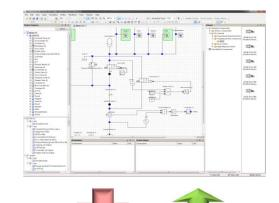




Visualization

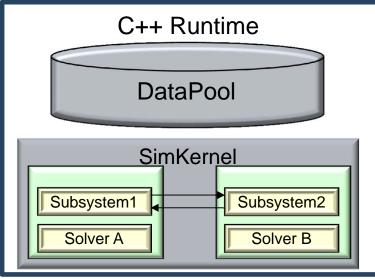
D&C Engine









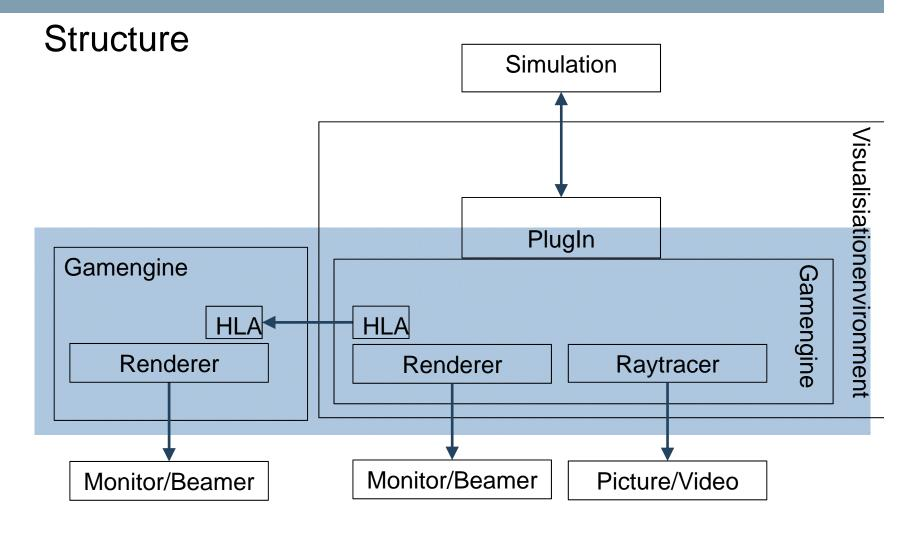




3D GameEngine



Visualization






Visualization

Torque3D

- Commercial Game-Engine
- DirectX 10
- WYSIWYP Editor








Application Example

Race against Time

- Model Reduction
 - Equation-Based Reduction Techniques
 - Manual simplification
- Choice of appropriate solution method
 - Real-Time Cycle
 - Multi-rate integration







4th OpenModelica Workshop, February 6, 2012 Linköping

Lars Mikelsons

Virtual Comissioning in DCE A Roadmap

